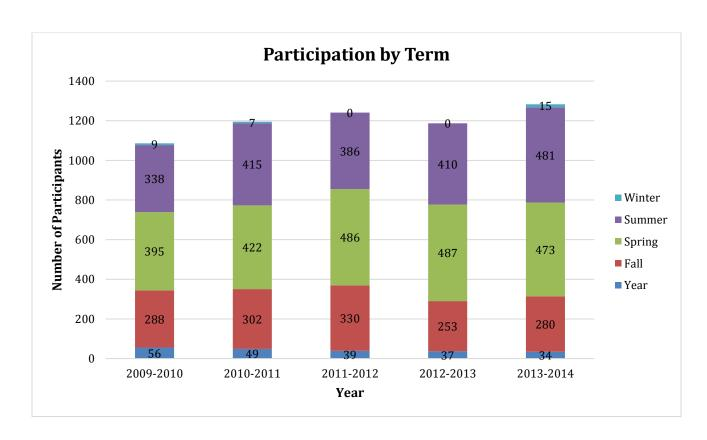


Participation over Time & Term

Student participation on CU-Boulder Study Abroad Programs: Totals	09-10	10-11	11-12	12-13	13-14
Year participants (calendar & academic yr)	56	49	39	37	34
Fall participants	288	302	330	253	280
Spring participants	395	422	486	487	473
Summer participants	338	415	386	410	481
Winter participants	9	7	0	0	15
TOTAL	1,086	1,195	1,241	1,187	1,283

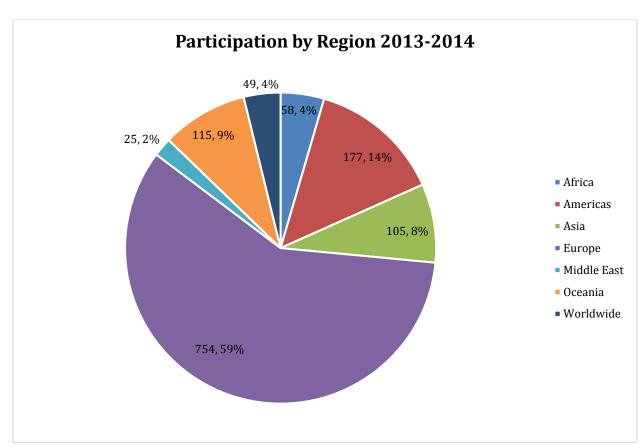




Participation by Region & Country

Participation by Region

	2011-2012			2012-2013			2013-2014		
	# of stud ents	% total	% change	# of stud ents	% total	% change	# of stude nts	% total	% change
Africa	59	4.8%	55.3%	61	5.1%	3.4%	58	4.5%	-4.9%
Americas	187	15.1%	14.7%	148	12.5%	-20.9%	177	13.8%	20.0%
Asia	66	5.3%	-16.5%	80	6.7%	21.2%	105	8.2%	31.3%
Europe	688	55.4%	11.1%	690	58.1%	0.3%	754	58.8%	9.3%
Middle East	42	3.4%	-17.6%	38	3.2%	-9.5%	25	1.9%	-34.2%
Oceania	105	8.5%	-34.8%	89	7.5%	-15.2%	115	9.0%	29.2%
Worldwide (Semester at Sea)	94	7.6%	11.9%	81	6.8%	-13.8%	49	3.8%	-39.5%





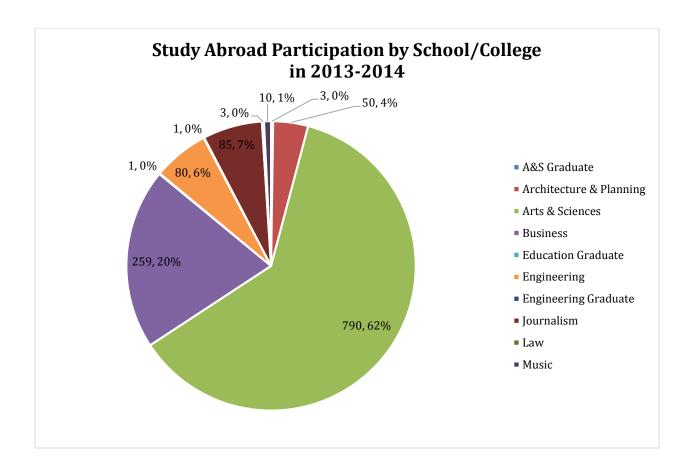
Top 10 Destinations by Country

Cou	Total	
1.	Spain	210
2.	Italy	137
3.	England	131
4.	Australia	86
5.	China	71
6.	Czech Republic	68
7.	France	63
8.	Semester at Sea	49
9.	Chile	36
10	. Argentina	30

Participation by School/College

All Schools & Colleges	2009-	2010-	2011-	2012-	2013-
Percentage	2010	2011	2012	2013	2014
A&S Graduate	0.2%	0.3%	0.2%	0.6%	0.2%
Architecture & Planning	3.6%	4.0%	4.9%	4.5%	3.9%
Arts & Sciences	64.5%	68.4%	68.2%	67.0%	61.6%
Business	17.1%	15.3%	15.0%	16.5%	20.2%
Business Graduate	0.2%	0.2%	0.2%	0.1%	0.0%
Education	0.0%	0.5%	0.0%	0.7%	0.0%
Education Graduate	0.0%	0.0%	0.0%	0.0%	0.1%
Engineering	7.0%	4.4%	4.9%	4.8%	6.2%
Engineering Graduate	0.0%	0.3%	0.2%	0.1%	0.1%
Journalism	5.4%	5.3%	5.4%	4.8%	6.6%
Law	1.5%	1.1%	0.2%	0.0%	0.2%
Music	0.4%	0.3%	0.7%	0.9%	0.8%





Top 15 Majors	13-14	% of 13-14 Majors	Place in 12-13
1. International Affairs	127	8.0%	1 st
2. Psychology	108	6.8%	2 nd
3. Finance	105	6.6%	3 rd
4. Communication	81	5.1%	4 th
5. Marketing	75	4.7%	5 th
6. Management	69	4.3%	10 th
7. Ecology & Evolutionary Biology	62	3.9%	13 th
8. Environmental Studies	58	3.6%	7 th
9. Integrative Physiology	57	3.6%	12 th
10. Political Science	51	3.2%	14 th
11. Economics	50	3.1%	6 th
12. Anthropology	44	2.8%	9 th
13. English	40	2.5%	8 th
14. Advertising	37	2.3%	n/a
15. Spanish	37	2.3%	15 th